IX Southern-Summer School on Mathematical Biology

Roberto André Kraenkel, IFT

http://professores.ift.unesp.br/roberto.kraenkel/

Lecture V

January 2020



Outline

Density and Diffusion



Outline

Density and Diffusion

Reaction-Diffusion



Outline

Density and Diffusion

Reaction-Diffusion

Bibliography



Space

- Up to this point, all models that we have studied assume implicitly that all individuals are in certain region of space.
- This region has been supposed not to be very important .
- We think of homogeneous regions.
- Well-mixed populations.
- HOWEVER...
- Individuals move, possibly generating the spatial redistribution of the population.
- And space may be heterogeneous due to several factors :
 - climate
 - soil
 - vegetation
 - composition
 - salinity....



Density

- Let us consider a population in space.
- Let space be homogeneous. How do populations spread over space?.
- First point: we will not speak of number of individuals.
- Instead we will speak of density of individuals.
- The number of individuals per unit space.
- The usual notation is $\rho(\vec{x}, t)$ for density. It is a function of time and space.
- In some contexts, we use the term concentration.



Diffusion

- Our main hypothesis is that individuals move randomly.
- In some sense, they behave as molecules in a gas.
- If we look at such population from a <u>space scale much larger</u> than the typical scale of the movement of the individuals we will see the macroscopic phenomenon called <u>diffusion</u>.
- Particles in a gas obey Fick's law.
- We will assume the same for a population.
- So, what's Fick's law?



Fick

- The Fickian diffusion law states that:
 - The flux \vec{J} of "material" (animals, cells,...) is proportional to to the gradient of the density of the material:

$$\vec{J} = -D\vec{\nabla}\rho \equiv -D(\frac{\partial\rho}{\partial x}, \frac{\partial\rho}{\partial y})$$

- where we took a two-dimensional space.
- But to simplify the calculations let us consider the one-dimensional case:

$$J \sim -\frac{\partial \rho}{\partial x}$$



Mass/number of individuals conservation

- Let us impose a conservation law:
 - The rate of change in time of the quantity of individuals in a region of space is equal to the flux through the borders.
- that is, (in one dimension, $(x_0 x_1)$ being the size of the region):

$$\frac{\partial}{\partial t} \int_{x_0}^{x_1} \rho(x,t) dx = J(x_0,t) - J(x_1,t)$$



COA

The diffusion equation

$$\frac{\partial}{\partial t} \int_{x_0}^{x_1} \rho(x,t) dx = J(x_0,t) - J(x_1,t)$$

- We can write the previous equation in a differential form:
 - ightharpoonup Take $x_1 = x_0 + \Delta x$.
 - So that for $\Delta x \rightarrow 0$:

$$\star \int_{x_0}^{x_1} \rho(x,t) dx \to \rho(x_0,t) \Delta x$$

*
$$J(x_1, t) \rightarrow J(x_0, t) + \Delta x \left(\frac{\partial J(x, t)}{\partial x}\right)_{x=x_0}$$

Which implies::

$$\frac{\partial \rho}{\partial t} \Delta x = -\Delta x \left(\frac{\partial J(x,t)}{\partial x} \right)$$

and using Fick's law

$$\frac{\partial \rho}{\partial t} = -\frac{\partial J(x,t)}{\partial x} = D\frac{\partial^2 \rho}{\partial x^2}$$





The diffusion equation

$$\frac{\partial \rho}{\partial t} = D \frac{\partial^2 \rho}{\partial x^2}$$

- The above equation is known as the diffusion equation.
- In two dimensions we would have:

$$\frac{\partial \rho}{\partial t} = D\nabla^2 \rho$$

where
$$\nabla^2 \rho \equiv \frac{\partial^2 \rho}{\partial x^2} + \frac{\partial^2 \rho}{\partial y^2}$$

- ullet It is the same equation that describes heat diffusion if ho is taken as temperature.
- Let us recall some facts about it.



COAIT

Diffusion Equation

- The diffusion equation is a partial differential equation, a PDE.
- It is linear, and the coefficients are constants.
- It can be solved analytically.

Mathematical comment

- In order to speak of a solution of a differential equation, we need to specify supplementary conditions.
- In the case of the diffusion equation we should give an initial condition $\rho(x,0)$ and the values of either $\rho(x,t)$ or $\frac{\partial \rho(x,t)}{\partial x}$ at the borders or for $x\to\pm\infty$.
- To solve it analytically, means that we can find a formula connecting $\rho(x,t)$ to $\rho(x,0)$.



Gauss

- There is a distinctive solution: a Gaussian function.
- In one dimension we have, for t > 0 and $x \in [-\infty, +\infty]$:

$$\rho(x,t) = \frac{Q}{2(\pi Dt)^{1/2}} e^{-x^2/(4Dt)}$$

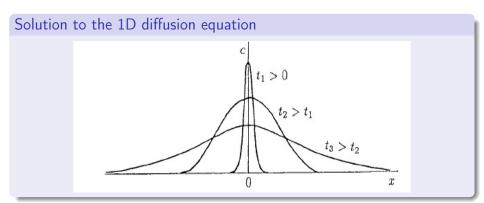
where Q os a constant.

- It is a Gaussian that "widens" with time.
- It corresponds to an initial condition concentrated in x = 0.
- Here is a plot.



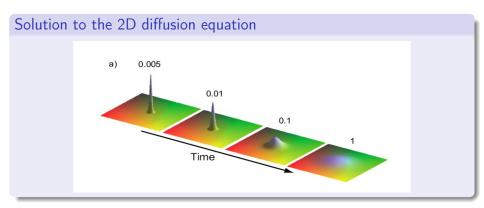
₹ SAIFK

Gauss: plots





Gauss: 2D plot





Diffusion, biology

Let us put some biology in this lecture!

- Let us give a biological sense to all that.
- Suppose that at t = 0 a population of N individuals is released at x = 0.
- After a certain amount of time we want to know the the extension occupied by the population.
- Let's be more specific: we want the extension of the region containing 95% of the population.



Diffusion, biology

• Knowing the density of a population allows us to calculate the total population in a given area. In the 1D case, we have:

Population between
$$-L$$
 and $L = N_L = \int_{-L}^{+L} \rho(x, t) dx$.

- If we use the Gaussian for $\rho(x,t)$ and perform the integral, we obtain that 95% of the population is contained in a region of size $2\sqrt{2Dt}$.
- Which grows in time proportional to $t^{1/2}$.
- Or, at a speed which goes like $t^{-1/2}$. Decreasing.



< □ > < □ > < 亘 > < 亘)

Diffusion + Growth

- The previous case corresponds to a non-growing population.
- Let us incorporate growth:

$$\frac{\partial \rho}{\partial t} = D \frac{\partial^2 \rho}{\partial x^2} + a \rho(x, t)$$

- Still linear.
- But, as we already know, some saturation mechanism should become relevant for large enough populations Say:

$$\frac{\partial \rho}{\partial t} = D \frac{\partial^2 \rho}{\partial x^2} + a \rho(x, t) - b \rho^2(x, t)$$



Fisher-Kolmogorov

$$\frac{\partial \rho}{\partial t} = D \frac{\partial^2 \rho}{\partial x^2} + a \rho(x, t) - b \rho^2(x, t)$$



Figura: Robert. A. Fisher



Figura: Andrei N. Kolmogorov

- The above equation is called Fisher-Kolmogorov equation.
- It is the simplest equation with diffusion, growth and self-regulation of a species.
- It is nonlinear.
- It is a representative of the class of "reaction-diffusion" equations.
 - ► This name comes from chemistry.
- The 2D version is obvious:

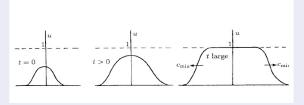
$$\frac{\partial \rho}{\partial t} = D\nabla^2 \rho + a\rho - b\rho^2$$



Fisher-Kolmogorov

$$\frac{\partial \rho}{\partial t} = D \frac{\partial^2 \rho}{\partial x^2} + a \rho(x, t) - b \rho^2(x, t)$$

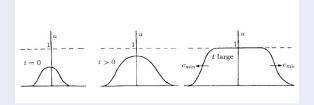
- Let us again look at the problem of a population released at a point (x = 0).
- Suppose it obeys the Fisher-Kolmogorov equation (and not anymore the simple diffusion equation).
- No explicit solution.
- But look at the plot::





Fisher-Kolmogorov

$$\frac{\partial \rho}{\partial t} = D \frac{\partial^2 \rho}{\partial x^2} + a \rho(x, t) - b \rho^2(x, t)$$



- We can see that there is a wave-front. And it moves with speed $v = 2\sqrt{aD}$. Constant.
- In the case of simple diffusion the speed decreased with time.
- This pattern can be made the basis of experimental verification.
- Our observations should concentrate on the front's speed. .



Skellam

- The speed does not depend on b.
- Therefore, the constant wavefront speed is not related to density dependence. The nonlinear term is there to avoid infinities.
- A equation

$$\frac{\partial \rho}{\partial t} = D \frac{\partial^2 \rho}{\partial x^2} + a \rho(x, t)$$

is called the Skellam equation.



The classic example

- The muskrat, a species native of North-america, was introduced in Europe.
- In 1905, five individuals were introduced in Prague.
- Today, there are millions in Europe
- In what follow, we see the expansion of the muskrat's range around Prague over 17 years..









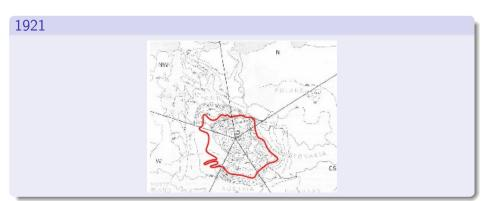








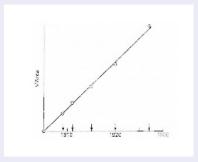






Skellam!

- From these observations we can estimate the speed of invasion as a function of time.
- Here it is:



• A straight line. Constant speed. Skellam dixit! REJOICE!.



Micro X macro

- From the theory of the Brownian motion we can see *D* as the mean square displacement per unit of time.
- We could try to track individuals and calculate it .
- Beware!, it is likely that you get a wrong value for D. Too large.
- Why?



Home range effects

- Many species have home ranges.
- This comes from several factors: the need to find food, the need to find shelter .
- This slows down the diffusion process.
- In general, a mechanistic study of *D* is difficult. In most studies it is taken as a phenomenological constant.



Example: Hantavirus

- In 2000, a new species of Hantavirus was discovered, being the etiological agent of f a respiratory syndrome. It is fatal in up to 60% of cases
- The host is *Oligoryzomys fulvescens*. Take a look at him:



- Where you find the rat, you find the Hantavirus
- The disease "follows"the spread of the rat.



Hantavirus II

- The diffusion of the hosts is well modeled by the usual models,.
- But D is small.
- Oligoryzomys fulvescens has a limited home-range.
- The population spreads through juvenile migrants.
- A statistically rare event.
- But determinant for the spatial redistribution of the population.
- The diffusion coefficient appearing in the equations is a proxy of all these processes.



Bibliography

- J.D. Murray: Mathematical Biology I e II (Springer, 2002)
- N.F. Britton: Essential Mathematical Biology (Springer, 2003).
- R.S. Cantrell e C. Cosner: Spatial Ecology via Reaction-Diffusion Equations (Wiley, 2003).
- A. Okubo e S.A. Levin: Diffusion and Ecological Problems (Springer, 2001).
- P. Turchin: Quantitative Analysis of Movement (Sinauer, 1998)



Online Resources

http://ecologia.ib.usp.br/ssmb/

Thank you for your attention

